Environmental Management Department Budget Presentation

June 15, 2009

Gerri Silva, Director Kerri Williams, Fiscal Administration Manager

Mission Statement

The mission of the Environmental Management Department is to protect, preserve and enhance the public health, safety, and the environment through a balanced program of environmental monitoring and enforcement, innovative leadership, community education, customer service, and emergency response for the citizens of and visitors to El Dorado County.

Environmental Management Fiscal Functional Units

- General Fund
 - Environmental Health
 - Hazardous Materials
 - River Management
 - Park Operations
 - Administration
- CSA #10
 - Household Hazardous Waste
 - Solid Waste
 - Liquid Waste
- CSA #3
 - Vector Control
 - Snow Removal (County Owned Facilities)

ENVIRONMENTAL MANAGEMENT

General Fund Programs

Administration

Office Management

1.0 Director .25 Fiscal Admin Manager .50 Sr. Dept Analyst

Budget & Finance

.50 Fiscal Admin Manager .50 Admin Analyst .50 Sr. Dept Analyst .25 Dept Analyst

Procurement & Contracts

.25 Fiscal Admin Manager .50 Admin Analyst .25 Dept Analyst 1.0 Fiscal Tech

Information Technology

1.0 IT Dept Specialist

Environmental Health

Food Facility Inspections &

Recreational Health

.70 Env Health Mgr .45 Sup Env Health Spclst 4.5 Env Health Spclst I/IISr 1.45 Development Tech .50 Office Asst I/II/Sr

Land Use & Planning Septic/Wells/Small Water Systems

.40 Env Health Mgr .95 Sup Env Health SpcIst 2.7 Env Health SpcIst I/II/Sr .65 Development Tech .50 Office Asst I/II/Sr .04 Haz Mat SpcIst

West Slope Mosquito Abatement (Seasonal Pgm)

.50 EH Sr. Vector Control Tech

Hazardous Materials-CUPA

Hazardous Materials Facility Inspections

.30 Env Health Mgr .13 Sup Haz Mat Spclst .96 Haz Mat Spclst .25 EHS I/II/Sr .25 Sr. Office Asst

Local Oversight Program

.30 Geologist .25 Sr Office Asst

River Management

River Permit Compliance

.35 River Rec Supervisor .25 Development Tech

River Recreation Monitoring

.35 River Rec Supervisor 3 EH River Instructors 1 EH River Aide

Parks Operations

County Park Operations

.30 River Rec Supervisor .20 Sr. Development Tech .50 Development Tech

Henningsen Lotus Park Booth Operations

3 EH Park Assistants

Environmental Health

Services:

- Food and Recreational Health
- Land Use Planning
- Seasonal West Slope Mosquito Abatement





Environmental Health Financial Component

- Revenue Sources:
 - Permits
 - Health and Land Use
 - Franchise Fees *
 - Realignment

■ Total Revenue: \$1,494,284

■ Total Appropriations: \$1,468,239

^{* \$60,000} Transfer of Franchise Fees to the General Fund for Seasonal West Slope Mosquito Abatement Program

Hazardous Materials

- Services:
 - CUPA
 - Hazardous Materials Storage/Business Plans
 - Hazardous Waste Generators
 - Above Ground Petroleum Storage Tank
 - Underground Storage Tanks
 - Local Oversight Program (LOP)





Hazardous Materials Financial Component

- Revenue Sources:
 - Facility Permits
 - Business Plans
 - Hazardous Waste Generator Fees
 - State of California Contract for Services
 - Local Oversight Program
 - Aboveground Petroleum Storage Act

■ Total Revenue: \$347,680

Total Appropriations: \$341,294

River Management

Services:

- River Management Plan Implementation
- Enforces Operational Rules for boaters





River Management Financial Component

- Revenue Sources:
 - River Use Permits

■ Total Revenue: \$237,889

■ Total Appropriations: \$236,028

Extra Help: \$67,898

Park Operations

Services:

- Park Management
 - Henningsen-Lotus Park
 - Pioneer Park
 - Bradford Park





Parks Operations Financial Component

- Revenue Sources:
 - Park Usage Fees
 - Facility Rental Fees

■ Total Appropriations:

■ Total Revenue:

Net County Cost

\$274,392*

\$60,460

\$215,274**

- Extra Help: \$26,125
- * Facility Maintenance Performed by DOT \$165,200
- ** Reduced NCC by program transfer of \$65,287

Administration

- Services:
 - Office Management
 - Budget/Finance
 - Procurement Contracts
 - Information Technologies
 - Grant Administration
- Revenue Sources:
 - Cost Recovery
- Total Revenue:
- Total Appropriations:



\$537,042 \$516,324

ENVIRONMENTAL MANAGEMENT

CSA #10

Household Hazardous Waste & Incident Response

Household Hazardous Waste

.10 Deputy Director .50 Sup Haz Mat Specialist .10 Haz Mat Specialist .43 Waste Recycling Specialist

Incident Response

.25 Sup Haz Mat Specialist .90 Haz Mat Specialist .15 Waste Recycling Specialist

Solid Waste

AB 939 Implementation &

Solid Waste Franchise Agreements

.40 Deputy Director .35 Env Health Mgr .20 Sup Env Health Specist 1.55 Env. Health Specialist 1.0 Development Tech I/II/Sr .40 Office Asst

Union Mine Landfill

.30 Deputy Director .50 Department Analyst .50 Disposal Site Supervisor .40 Geologist .40 Waste Mgmt Tech .10 Waste Recycling Tech

Litter Abatement

2.0 Litter Tech .40 Development Tech .40 Office Asst

Liquid Waste

Union Mine Wastewater Treatment Plant

.20 Deputy Director
.50 Disposal Site Supervisor
.30 Waste Recycling Tech
1.6 Waste Mgmt Tech

Household Hazardous Waste and Incident Response

Services:

- Household Hazardous Waste
- Incident Response





Household Hazardous Waste and Incident Response – Financial Component

- Revenue Sources:
 - Special Assessment on improved parcels within the County
 - Cost Recovery for Incident Response

■ Total Revenue: \$430,460

■ Total Appropriations: \$430,460

Solid Waste

Services:

- AB939 Implementation
- Solid Waste Franchise Oversight
- Solid Waste Complaints
- Landfills
 - Union Mine
 - Meyers
- Litter Abatement
 - Clean Tahoe Program
 - Work Program Officer

Solid Waste









Solid Waste Financial Component

- Revenue Sources:
 - Special assessments on improved parcels
 - Solid waste franchise fees*
 - Funding agreements
 - One time funding sources through grant funded programs

Total Appropriations:

Total Revenue:

\$4,014,645

\$4,014,645

Extra Help: \$103,498

Liquid Waste

- Services:
 - Union Mine Wastewater Treatment Plant





Liquid Waste Financial Component

- Revenue Sources:
 - Special assessments on improved parcels
 - Charges for disposal service

- Total Revenue : \$1,055,210
- Total Appropriations: \$1,055,210

South Lake Tahoe Vector Control District CSA #3

Vector Control

.25 Env Health Mgr .50 Sup Env Health Specalist 2.0 Vector Control Tech I/II/Sr .05 Development Tech

Snow Removal

2.0 Vector Control Tech I/II/Sr

South Lake Tahoe Vector & Snow Removal

Services:

- Vector Control
- Snow Removal of County Owned Facilities





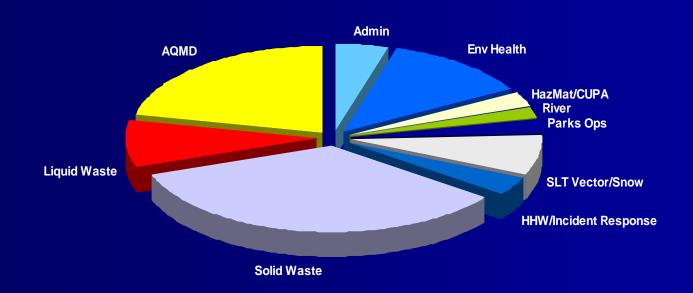
South Lake Tahoe Vector & Snow Removal Financial Components

- Revenue Sources:
 - Special assessments on improved parcels
 - County Intra-fund charge for snow removal

■ Total Revenue: \$907,564

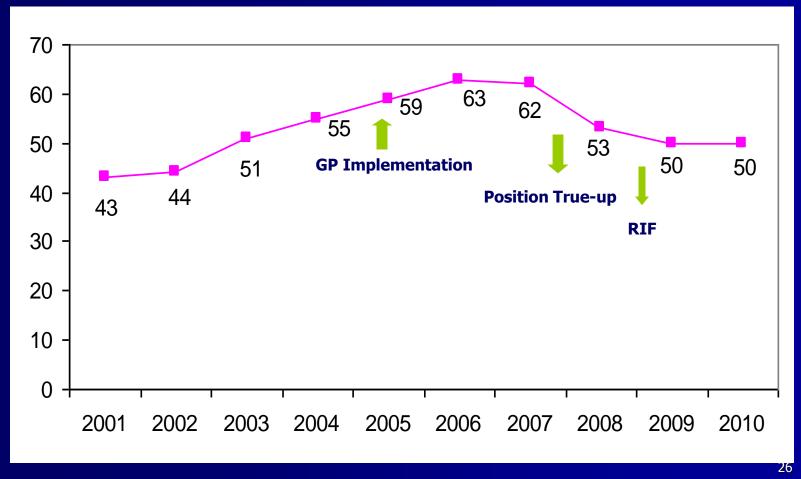
■ Total Appropriations: \$907,564

Department Fiscal Pie



\$11,769,329 Budget

Staffing Trends



• RIF resulted in a transfer of Franchise Fees to the General Fund of \$160,000

10 Year History Abnormalities

- FY 05/06 FY 06/07
 - NCC attributable to BEACON and West Nile Virus
- FY06/07 FY07/08
 - Closure of 13.6 Acres at Union Mine
 - Union Mine WWTP expansion
- FY 07/08-FY 08/09
 - Permit Decrease
 - Interest Decrease
- FY 09/10
 - Net County Cost attributable to Park Operations 27

Projecting Revenue

Environmental Management Budget Projection vs. Actual


Revenue Type	FY 2006-07	FY 2007-08	FY 2008-09*
Taxes	137.68%	119.82%	98.80%
Licenses, Permits	109.67%	112.18%	88.67%
State Intergovernmental	97.41%	98.95%	72.54%
Charges for Services	96.34%	100.56%	84.20%
Budget to Actual Variance	\$2,048	\$1,761	TBD**

^{*}As of May 31, 2009

²⁸

Challenges

- Funding
 - State
 - Grants
 - Contracts for Services
 - AST
 - LOP
 - Litter Abatement
- Fees
 - Parks
 - Union Mine



Land it on the Hudson... Challenge = Opportunity

- Focusing on Core Functions
 - State Mandated Programs
- Actively Searching for Stimulus/Grant Funding
- AB 885
- Solid Waste Management Issues
- Meyers Litigation and Remediation

Questions

