Pavement Management Program Roadway Condition Report

Community Development Agency Transportation Division March 24, 2015

Legistar



Pavement Management Program

 We believe that the Pavement Management Program benefits the County by evaluating road system conditions, and assisting in determining the best and most cost effective alternatives for meeting the maintenance and rehabilitation needs for each road.

Pavement Management Program Task Breakdown

- Roadway Inspection
- Asset Management
- Treatment History
- Calculating Maintenance and Rehabilitation Treatment Costs
- Modeling Future System Conditions and Needs
- Information/Education/Inquiries

Pavement Management Inspection

- Provides a consistent, accurate, nonbiased, impartial, statistically based method for assessing and comparing pavement conditions throughout the County
- Each inspection measures the severity and extent of 19 different roadway conditions
- Inspection Information is used to Calculate the Pavement Condition Index (PCI)

Pavement Management Inspections

Pavement Management Program inspections measure nineteen different roadway conditions. Some examples of these conditions are pictured below.





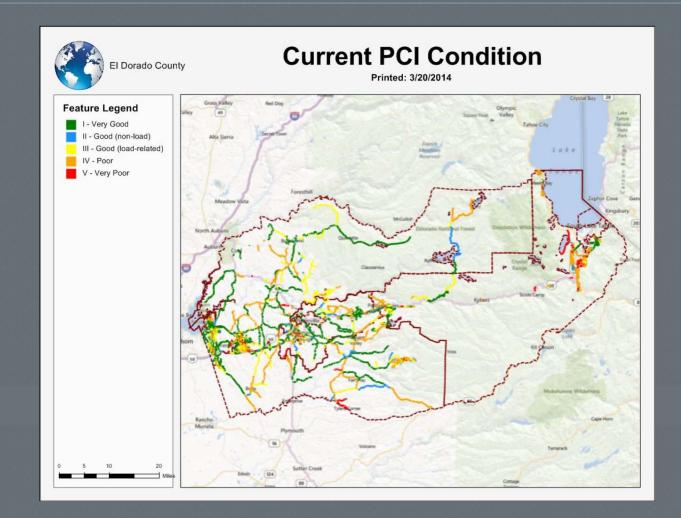


Alligator Cracking



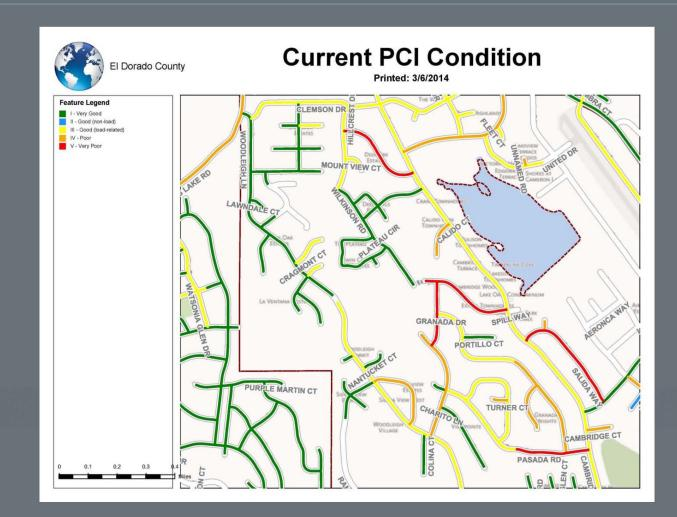
Block Cracking

Pavement Condition Index County Wide



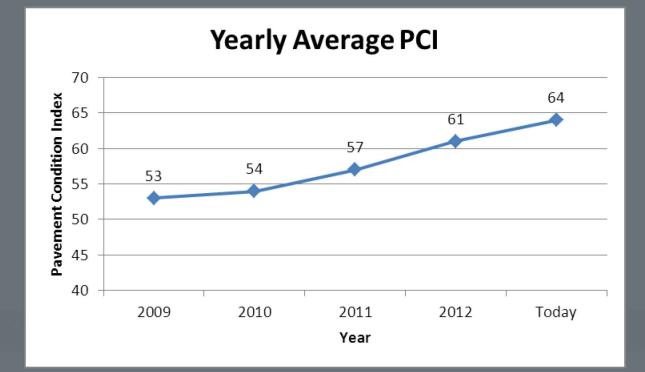
14-1370 C 6 of 10

Pavement Condition Index Local Area

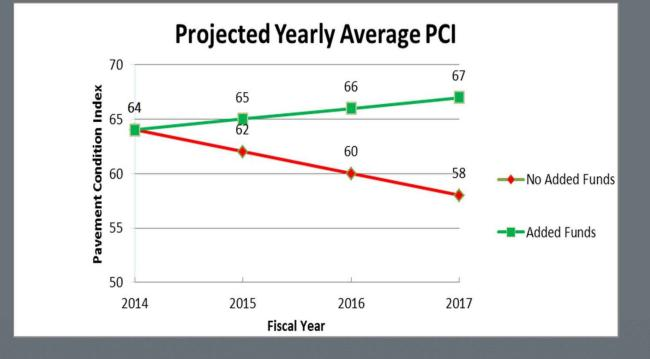


14-1370 C 7 of 10

COUNTY ROAD YEARLY AVERAGE PCI



Projected Yearly Average PCI



Pavement Management Program

 Great Infrastructure for Great Communities.

