# El Dorado County 2008 Housing Element Update BOS Workshop

#### Sponsored by:

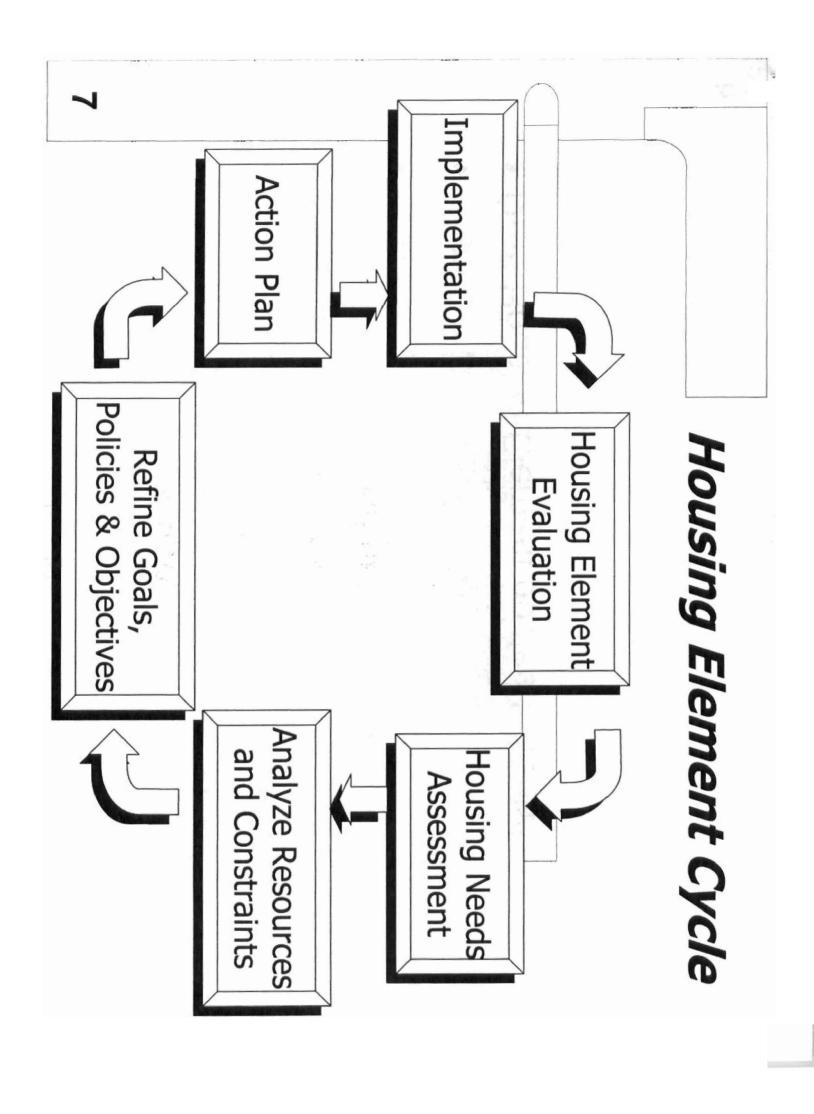
- Planning Services
- Human Services

#### **Housing Element Overview**

- Part of the General Plan
  - A Housing Element is one of seven mandated elements of a County General Plan [Gov. Code §65302(c)]
- 2008 update required by state law
   Review by State HCD "Certification"
- Regional Housing Needs Assessment & Vacant Land Inventory

### Key Housing Element Requirements Cont.

- Provide for a variety of housing types:
- -Multi-family (duplex/triplex/apartment)-Single Room Occupancy
- -Employee housing
- -Second units (granny flats)
- Transitional housing & homeless shelters
- Manufactured housing



#### Regional Housing Needs Assessment (RHNA)

#### Allocation Regional Distribution & SACOG

- California Department of Finance
- California Department of Housing and regional housing needs Community Development (HCD) determines
- Sacramento Area Council of Governments community based on income level (SACOG) distributes allocation to each
- Six-county region
- El Dorado, Placer, Sacramento, Sutter, Yolo & Yuba
- Includes Tahoe Basin
- Includes all incorporated cities within each county

## Housing Needs 2006-2013 (Number of Housing Units)

	Very Low	Low	Moderate	<b>Above Moderate</b>	Total
	3		1		
Placerville	50	56	75	207	388
South Lake Tahoe	9	9	9	191	218
Unincorporated - East Slope	171	130	100	169	570
Unincorporated -West Slope	2,242	1,466	1,412	2,354	7,474
County - All	2,472	1,661	1,596	2,921	8,650

Source: Sacramento Area Council of Governments.

### **RHNA Income Categories**

El Dorado County 2008

			- C. C. C. C. C.	Accumptions
	\$328,400+	\$2,130+	\$85,200+	Above Mod (>120%)
\$420,000	\$328,400	\$2,130	\$85,200	Moderate (81-120%)
	\$218,950	\$1,420	\$56,790	Low (51-80%)
as of Jan. 08	\$136,850	\$888	\$35,500	Very Low (<50%)
Home	Price (est.)	Rent	Limits	Income = \$71,000
Median	Affordable	Affordable	Income	County Median

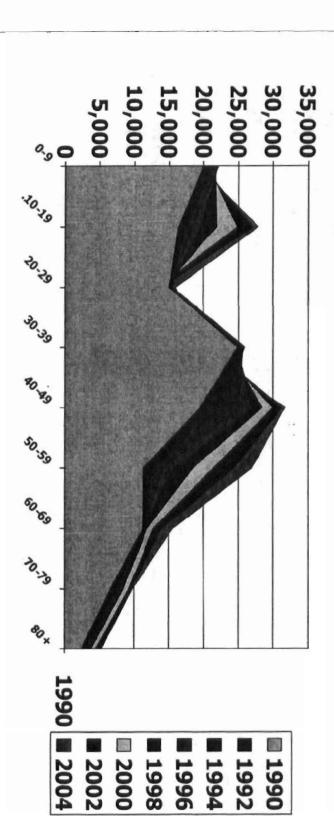
Assumptions:

Based on a family of 4

30% of gross income for rent or 35% PITI

3% down payment, 6.5% interest, 1.45% taxes & insurance
Source: Cal HCD; EDCPHA





## How is the County Doing?

## **Housing Measure Progress**

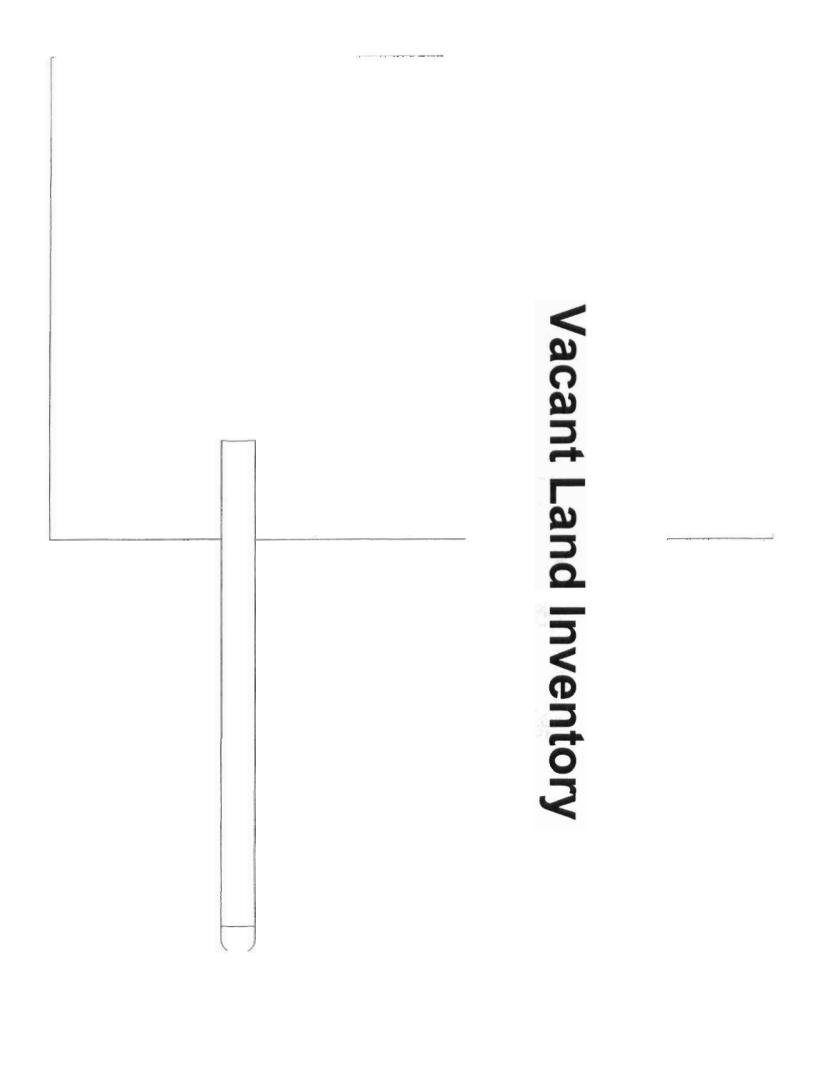
# Housing Element Implementation Program:

41 total Housing Element Implementation

25 Completed

Measures

- 17 In Progress
- 9 included with Zoning Ordinance Update



### Land Inventory Summary

		Income	Income Category	
	VL/L	Mod	Above	Total
Units approved or under construction	103	26	1,322	1,451
Vacant land - West Slope residential	1,762	0	21,900	23,662
Vacant land - West Slope com/mxd use	5,613	1,547	0	7,160
Vacant land - Tahoe Basin residential	299	0	570	869
Vacant land - Tahoe Basin com/mxd use	0	1,206	0	1,206
Potential second units	255	0	0	255
Subtotal	8,032	2,779	23,792	34,603
RHNA (net 2008-2014)	3,906	1,510	1,226	6,642
Surplus (Deficit)	4,126	1,269	22,566	27,961
Source: El Dorado County Development Services Dept., 2/2008	pt., 2/2008			

#### Policies

- Ag Employee Housing
- Preservation of At-Risk housing
- Implementation Measures
- Develop and Adopt an Incentive Based policy to encourage Affordable Housing
- sites is maintained. adequate public services to ensure a sufficient supply of suitable policy and environmental constraints, community facilities, and Working with other County agencies (EID, Fire etc); study fiscal,
- Review and Update of current mapping for residential development
- Implement a programs to encourage Mixed Use Development

#### **How to Contact Us**

By EMail:

planning@co.el-dorado.ca.us

• By Fax:

(530) 295-2598

• By U.S. Mail:

El Dorado County Planning Services

Attn: Community Housing Team

2850 Fairlane Court

Placerville, CA 95667

Frequently asked questions will be posted on the Planning Services website www.co.el-dorado.ca.us/Planning/2008-2013HousingElementUpdate