

Budget Basics

FY 2009-10 Proposed Budget June, 2009

Is the Proposed Budget balanced?

The Proposed Budget is balanced Projected Revenue = Projected Appropriations



What assumptions are built into the Proposed Budget?

- Property tax revenue: \$64 million
 > 0% increase from FY 2008-09
- Sales tax revenue: \$8.9 million
 > 14% decrease from FY 2008-09
- Vehicle License Fees: \$17.7 million
 > 0% increase from FY 2008-09

What assumptions are built into the Proposed Budget?

- 10-day furlough for all employees
 > Value = \$2.4 million
- Aide to Fire contract terminated
 > Utilization of trust fund revenue
- Casino revenue: \$2.5 million

What assumptions are *not* built into the Proposed Budget?

- Does not include potential borrowing of property tax by Legislature
 - Potential General Fund loss of \$6.3 million or more if other public agencies excluded
- Potential reductions in state funding
 - Delayed state payments

How does the Proposed Budget compare to last year's budget?

Total budget decreased by \$62 million (12%)

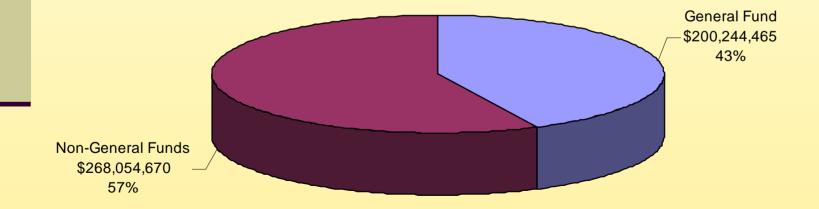
General Fund decreased by \$20 million (9%)

Reduction of 160 FTE's from Final FY 2008-09 Budget

(Reduction of 204 FTE's from Proposed FY 2008-09 Budget)

How big is the Proposed Budget?

TOTAL Proposed Budget = \$468,299,135
 General Fund = \$200,244,465
 Non-General Funds = \$268,054,670



What is the General Fund?

The General Fund is the slice of the budget primarily funded with <u>discretionary</u> dollars

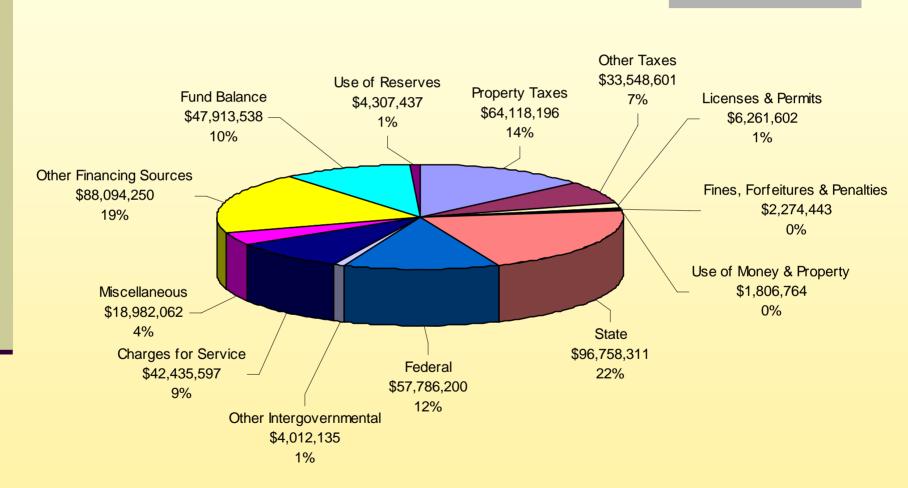
What are Non-general funds?

Non-General Fund spending is determined by state law or other special conditions

Most of the County's budget consists of non-General Fund money (57%)

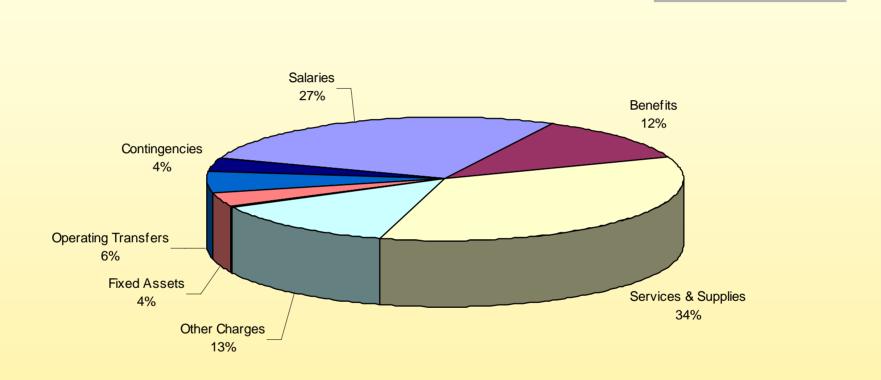


Where does all the money come from in the Proposed Budget?



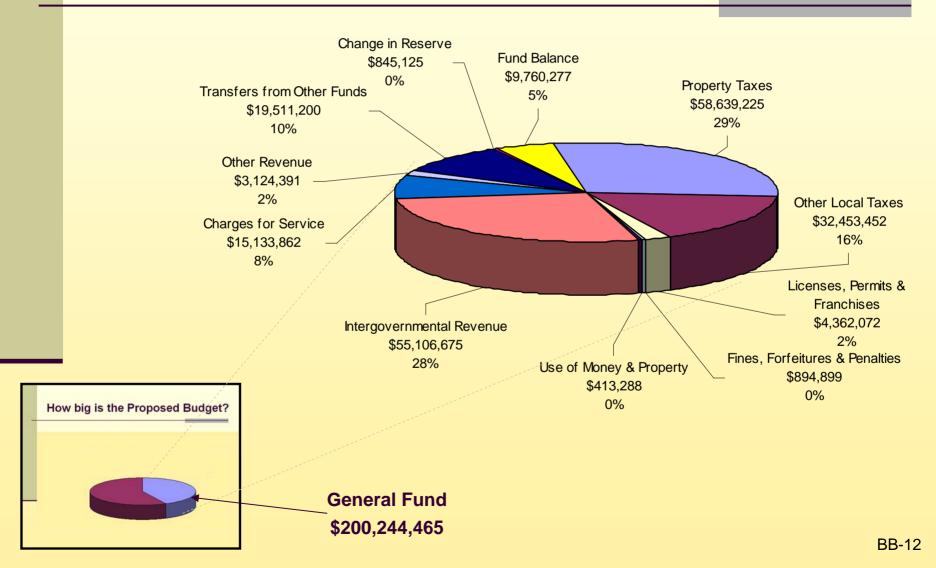
(revenue sources across all funds)

What does the Proposed Budget pay for?

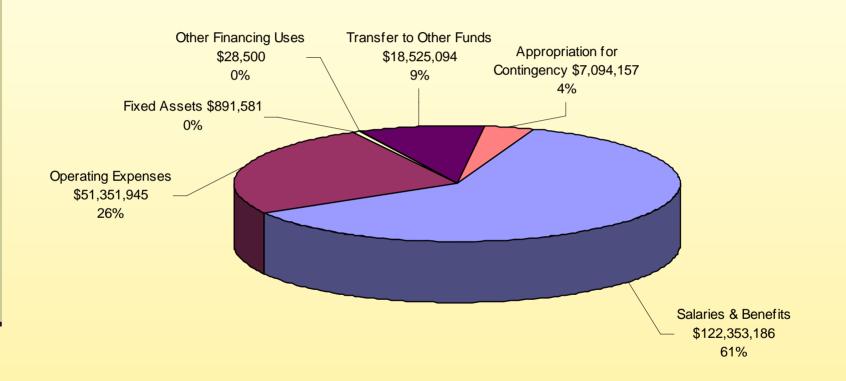


Salaries & Benefits = People = Services to the Public

Where does the General Fund money come from?



What does the General Fund pay for?

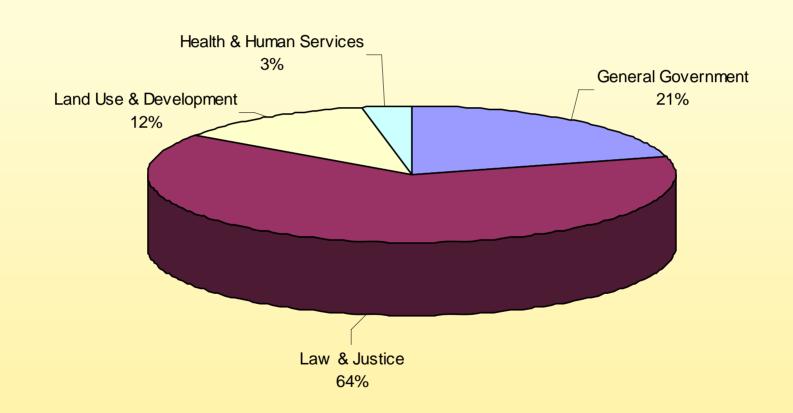


Salaries & Benefits = People = Services to the Public

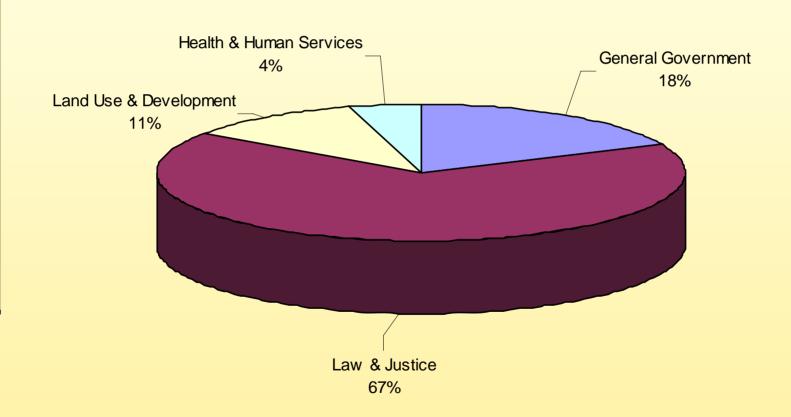
How does the General Fund support county programs?

- Departments get money from different sources
 For example: grants, state & federal agencies, a
 - For example: grants, state & federal agencies, and charges for service
- When that doesn't cover all of the department's costs, the difference is made up with other General Fund discretionary dollars
 - These other discretionary dollars are a department's "Net County Cost"
 - Departments are required to live within their "Net County Cost" to ensure that <u>no additional General</u> <u>Fund support</u> is required

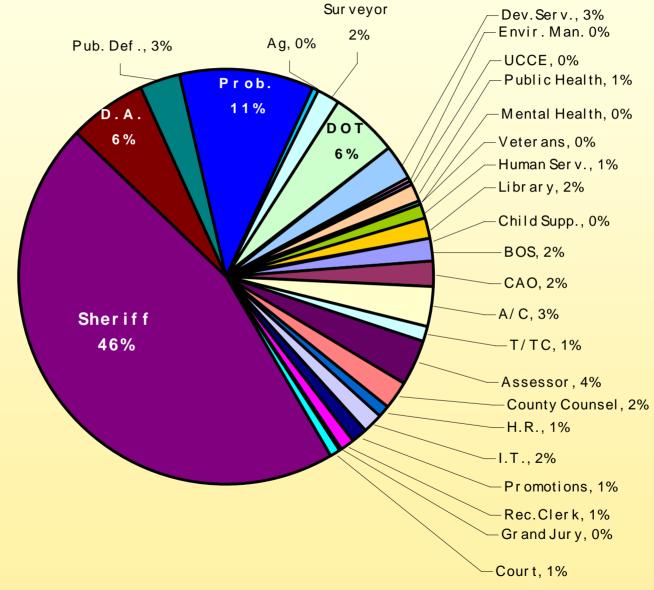
Distribution of Net County Cost by Program Area FY 2000-01



Distribution of Net County Cost by Program Area FY 2009-10



Distribution of FY 2009-10 Net County Cost (by department)



What is the average cost of an employee (Full Time Equivalent)?

- Including Salary and Benefits:
 - General Government = \$72,612
 - > Law & Justice = \$108,431
 - Land Use & Development = \$92,330
 - Health & Human Services = \$75,047

Does the Proposed Budget contain reserve funds?

9.05% set aside for "rainy day" including:
 \$8.8 million in reserves
 5% of adjusted General Fund appropriations
 \$7 million for contingency
 \$4.05% of adjusted General Fund appropriations

\$3.4 million set aside as designation

What does the Proposed Budget mean for the future?

- Out year shortfalls assume:
 - No growth in property or sales tax
 - No operational savings in the budget year
 - > Maintaining 8% reserve/contingency
 - > Annual appropriations growth of approx. 3%

| | <u>FY 2010</u> | <u>FY 2011</u> | <u>FY 2012</u> | <u>FY 2013</u> | <u>FY 2014</u> |
|---|----------------|----------------|----------------|----------------|----------------|
| Total Revenue | \$200,244,465 | \$198,141,492 | \$198,141,869 | \$200,104,950 | \$201,972,356 |
| Total Appropriations | \$200,244,465 | \$201,929,130 | \$206,956,074 | \$212,233,352 | \$217,616,828 |
| Surplus/(Shortfall) | \$0 | (\$3,787,638) | (\$8,814,206) | (\$12,128,402) | (\$15,644,472) |
| Does not account for potential effects of state | | | | | |
| action | | - | | | |