

2018 Crop Report

El Dorado and Alpine Counties

Department of Agriculture/ Weights & Measures Staff

Agricultural Commissioner Sealer of Weights and Measures

Charlene Carveth

Deputy Agricultural Commissioner Sealer of Weights and Measures

LeeAnne Mila

Agricultural Biologists/ Standards Inspectors

Shae Cheli ~ Brooke Croft~ Griffith Evans ~ CJ Seado ~ Tom Williams

Wildlife Services

John Chandler ~ Jody Nicholas

Administrative Staff


Deanna Tompkins ~ Myrna Tow

Seasonal Agricultural Biology Technicians

Garrett Matyac~ Terry Newkirk ~ Danee Post ~ Dylan Sears

Table of Contents

El Dorado County		
Agricultural Commissioner's Letter		
Fruit & Nut Crops	1	
Apples	1	
Pears	1	
Wine Grapes	2	
Other Fruit & Nut Crops	2	
Totals	3	
Livestock	3	
Hay & Pasture	4	
Apiary Products	4	
Nursery Products	4	
Christmas Trees	5	
Timber Harvested and By-products	5	
Agricultural Production Summary	6	
Agricultural Department Summary	8	
Certified Farmers Market Summary	9	
Alpine County		
Livestock	7	
Hay & Pasture	7	
Agricultural Department Summary	8	



Photographs Courtesy of:

Free Hand Farm - www.freehandfarm.com

Burke Family Farm - https://www.facebook.com/burkefamilyfarm/

Harvest and Honey Farms - https://www.harvestandhoneyfarms.com/

Jollity Farm Goat Dairy - https://www.jollityfarm.net/


Peruvian Gold - http://winterfallsranch.com/

Bedrock Emu Works - http://bedrockemuworks.com/

Local Yolk Eggs - https://localyolkeggs.com/

Kate Nielsen

All other photography courtesy of El Dorado County Biologists



El Dorado and Alpine Counties Department of Agriculture, Weights and Measures



311 Fair Lane, Placerville, CA 95667 (530) 621-5520 Main (530) 626-4756 Fax

Email: eldcag@edcgov.us



Karen Ross, Secretary California Department of Food and Agriculture

Board of Supervisors

El Dorado County		Alpine County	
John Hidahl	District 1	Donald M. Jardine	District 1
Shiva Frentzen	District 2	Ron Hames	District 2
Brian Veerkamp	District 3	Katherine Rakow	District 3
Lori Parlin	District 4	Terry Woodrow	District 4
Sue Novasel	District 5	David Griffith	District 5

It is my pleasure to submit the 2018 Crop and Livestock Report for El Dorado & Alpine Counties. The report is produced in accordance with Section 2279 of the California Food and Agricultural Code and summarizes the acreage, production and gross values of the Counties' agricultural commodities.

The gross crop value for the County of El Dorado was \$75,477,425 million, representing an increase of 6.6% from the 2017 values. Timber moved to the leading crop in 2018, with a total value of \$18,235,255 million. Apples and apple products slipped to the second leading crop with a value of \$17,103,293 million. The 23% reduction in apple crop values can be directly attributed to late weather damage to the crop and many of the other tree crops. Wine grapes values increased by 25% over 2017 values to \$11.2 million. Timber values increased by 81% in 2018 at \$18,235,191 directly attributable to an increase in the amount of timber harvested, with timber values continuing to remain stable.

Monetary values in this report are F.O.B. (Freight On Board) and do not reflect net returns or profits realized by the growers. It is estimated that the impact of agriculture to the County of El Dorado's economy totaled approximately \$719 million in 2018, of which, Apple Hill and value-added products contributed an estimated \$265 million while the wine industry added another \$389 million.

Alpine County's gross crop value for 2018 was estimated to be \$5 million. This was a decline of 10% from the 2017 values. Decreases in cattle production and hay production were responsible for the decreases.

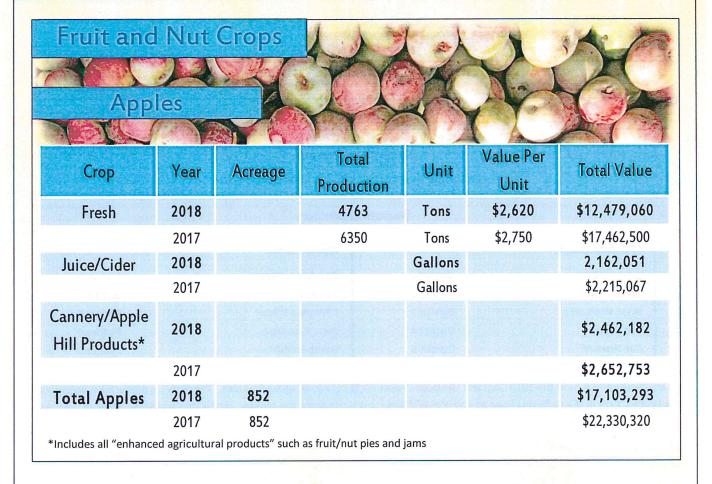
I would like to express my sincere appreciation to the producers, agricultural business representatives and public agencies that provided information to produce this report. I would like to thank Deanna Tompkins and LeeAnne Mila for their work in compiling the report.

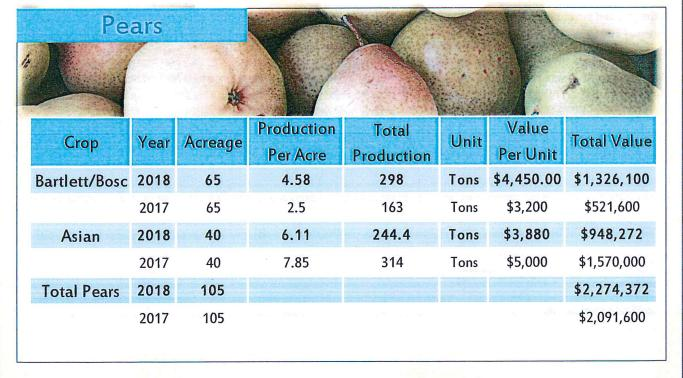
Respectfully submitted

Agricultural Commissioner

Sealer of Weights and Measures

alu Carvell





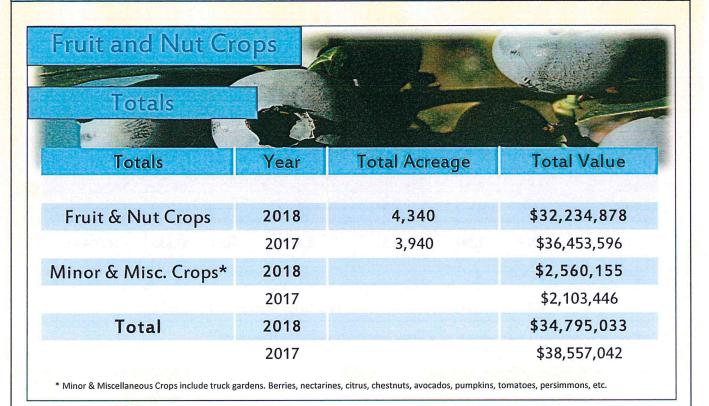
Fruit and Nut Crops Wine Grapes Value** Total Production Unit Total*** Value Crop Year Acreage Per Acre Production Per Unit Bearing 2018 2.4 6,849 Tons \$1,673 \$11,168,707 2,674 5,925 \$8,914,415 2.3 Tons \$1,630 2017 2,341 Total Grape Acreage 2017* = 2,878 acres Non-bearing 2018 204 Total Grape Acreage 2017* = 2,583 acres 2017 242

^{***} Crop Values reported in the El Dorado County Wine Grape Surveys

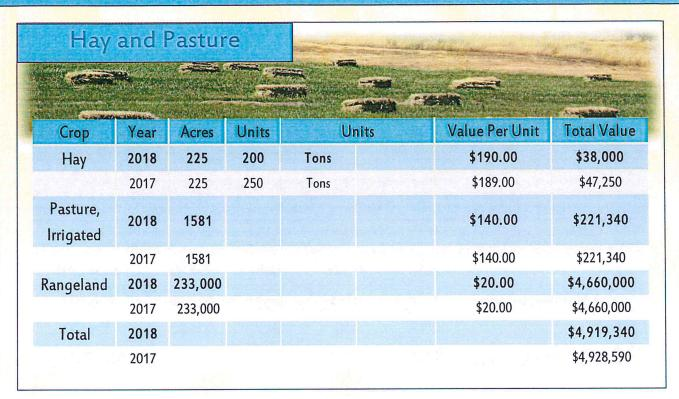
Other	Frui	t & Nut	Crops		Teature !		
Crop	Year	Acreage	Production Per Acre	Total Production	Unit	Value Per Unit	Total Value
Peaches	2018	110	2.88	317	Tons	\$3,280	\$1,039,760
	2017	110	2.81	309	Tons	\$5,000	\$1,545,000
Plums	2018	52	1.15	60	Tons	\$3,833	\$229,980
	2017	52	1.89	98	Tons	\$4,500	\$441,000
Olives	2018	62			Gallons		\$34,406
	2017	62			Gallons		\$215,041
Walnuts	2018	126	0.73	92	Tons	\$4,080	\$375,360
	2017	126	1.57	198	Tons	\$3,640	\$720,720
Cherries	2018	50	0.03	1.5	Tons	\$6,000	\$9,000
	2017	50	0.45	23	Tons	\$8,500	\$195,500
Totals	2018		Park Parking Lord Co.				\$1,688,506
	2017						\$3,117,261

^{*2017} acreage numbers reflect actual responses by the agricultural community for the 2017 Wine Grape Survey


^{**} Reflects the average price of all wine grape varietals



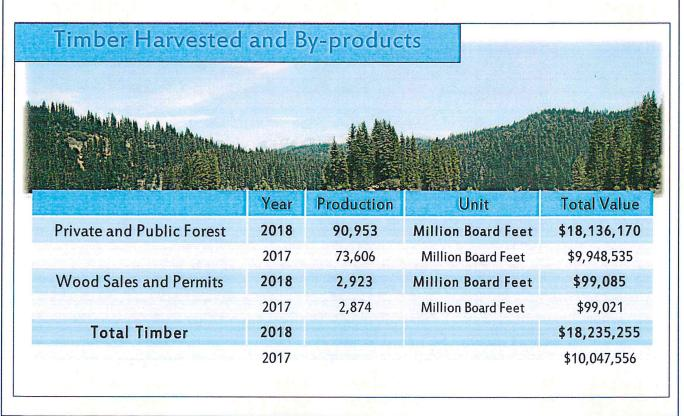
				441			
Livestock	Year	Number of Head	Total Live Weight	Unit	Value Per Unit	Total Value	
Cattle	2018	6,300	59,850	cwt**	\$159.00	\$9,516,150	
	2017	5,946	56,487	cwt**	\$157.00	\$8,868,459	
Miscellaneous*	2018					\$2,359,200	
	2017					\$2,080,100	
Total Livestock	2018					\$11,875,350	
	2017					\$10,948,559	
















Alpine County Livestock, Hay and Pasture Value Per Total Value Units Crop Year Acres Unit \$360,000 \$240.00 Hay 1500 Tons 2018 250 \$400,000 \$200.00 250 2000 Tons 2017 Pasture, \$185.00 \$536,500 2018 2,900 Irrigated 2,900 \$498,800 \$172.00 2017 \$2,660,000 Rangeland 2018 133,000 \$20.00 \$2,660,000 \$20.00 2017 133,000 \$3,556,500 Total 2018 \$3,558,800 2017 Value Per Total Unit Total Value Cattle # Sold Weight Unit \$1,599,938 \$159.00 2018 875 10,063 cwt** \$1,989,536 \$158.00 2017 1,095 12,592 cwt** ** cwt. = hundredweight = 100 pounds.



2018 Agricultural Department Summary

In 2018, the El Dorado and Alpine County Agriculture and Weights & Measures Department:

- Placed over 460 insect traps throughout the counties in both urban and rural areas and serviced them 5,443 times to detect and prevent the establishment of exotic and harmful pests (Pest Detection Program).
- Placed over 380 Glassy-winged Sharpshooter (GWSS) traps throughout the county in rural, urban, and nursery settings, inspecting and servicing them 4,442 times (Pest Management Program).
- Inspected 203 nursery stock shipments entering the county from known GWSS infected areas (Pest Management Program).
- Conducted 111 inspections at over 92 locations to prevent the introduction of detrimental pests that are not of common occurrence in California (Pest Exclusion Program).
- Provided management of wildlife that were depredating livestock, property and/or presenting a hazard to public health and safety (Wildlife Management Program).
- Coordinated invasive weed control, education and eradication among federal, state, county and private agencies in El Dorado and Alpine Counties. Participated as an integral partner in the El Dorado, Lake Tahoe Basin, and Alpine/Upper Carson Weed Management Area Groups (Pest Eradication Program).
- Conducted the Pesticide Monitoring Program to protect public health, property, the environment and agricultural workers in partnership with the California Department of Pesticide Regulation (Pesticide Use Monitoring Program).
- Inspected 509 certified producers' scales, individual farm scales, winery platform scales, and livestock scales. Inspected 1,842 measuring devices, retail meters, electric meters, water meters and submeters. Scales and meters are inspected to ensure consumer protection and equity in the marketplace (Weights and Measures Program).
- Issued 60 Certified Producer's Certificates for growers selling at Certified Farmer's Markets.
- Issued 9 Farmers Market Certificates
- Reviewed 21 Organic Farm Registrations

2018 Agricultural Department Summary Continued



El Dorado County Certified Farmer's Markets of 2018

El Dorado County Farmers' Market American Legion Hall Parking Lot, South Lake Tahoe

May - October

El Dorado County Farmers' Market

Town Center Parking Lot, El Dorado Hills

May - October

El Dorado County Farmers' Market Burke's Junction Parking Lot, Cameron Park

May - September

People's Mountain Market
Garden Valley Park, Garden Valley
Wednesdays, July - August
Saturdays, June - October

El Dorado County Farmers' Market

El Dorado Trail, Placerville

May - November

Marshall Hospital Farmer's Market

Marshall Way, Placerville

June - October

Main Street Certified Farmers' Market


Main Street, Placerville

June - October

SOL Community Farmers' Market 3037 Sacramento St, Placerville

May - October





19-1557 AG CROP REPORT 15 of 16

