

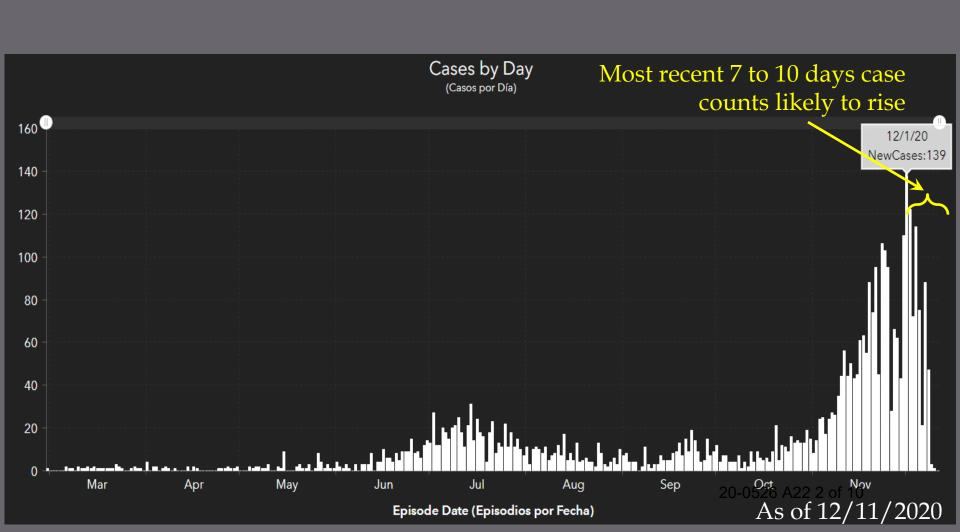


COVID-19 UPDATE

Board of Supervisors' Meeting

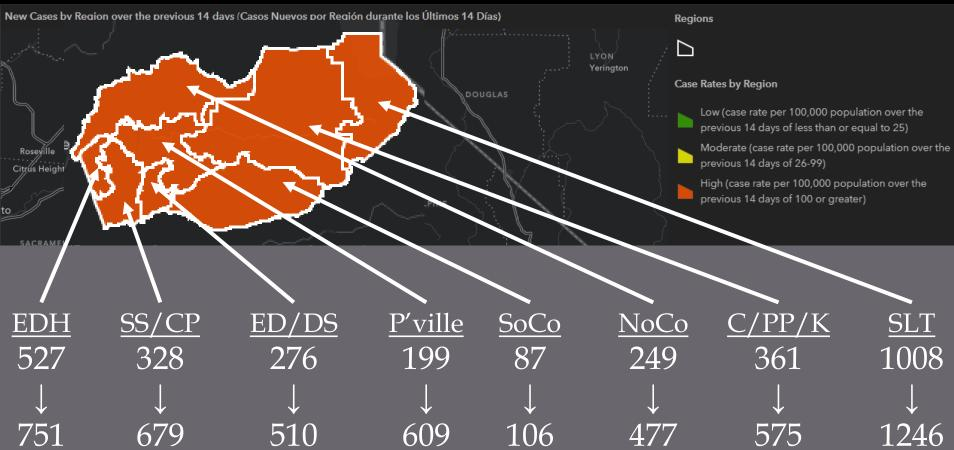
Nancy Williams, MD, MPH
Public Health Officer
12/15/2020

Overall trend in cases El Dorado County



Case rates by region El Dorado County (14-day case totals/100,000)



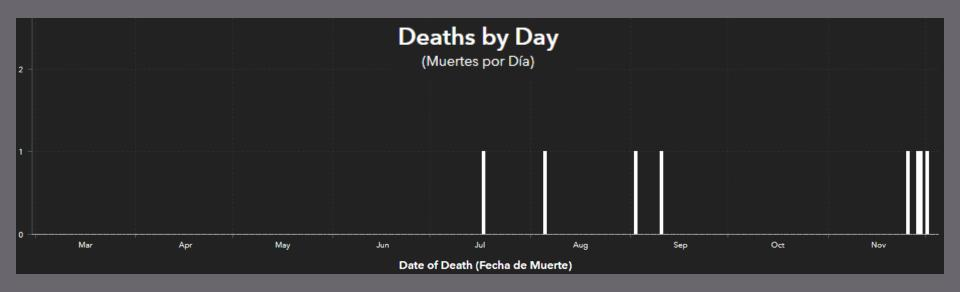


Note: >100 is ~equivalent to Purple Tier

20-0526 A22 3 of 10 As of 12/11/2020

El Dorado County COVID Deaths

- Total 8
- One pending confirmation



EDC Tier status* (this week)

- Assigned Tier:
- Assessed Tier:
- Purple*
- 7-day average daily case rate:
- 7-day average testing positivity:

44/100,000**

13%**

Last week's values: 36/100,000

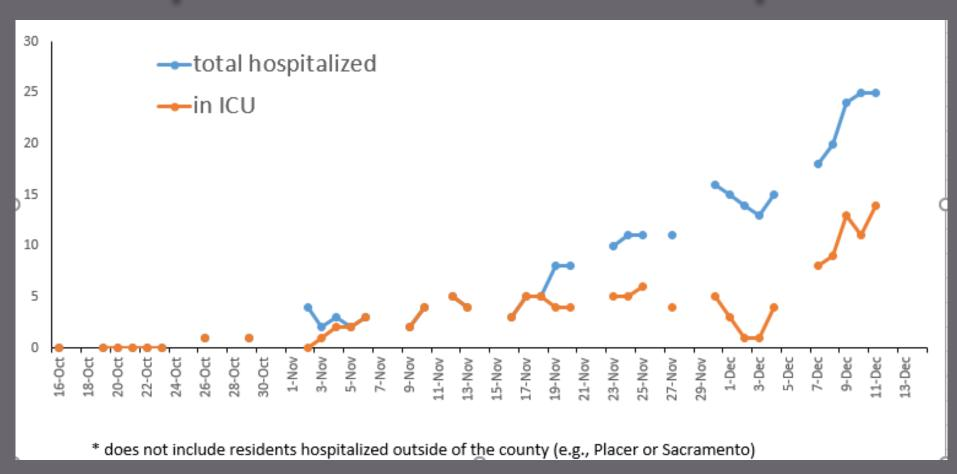
12%

*See Blueprint for a Safer Economy (https://covid19.ca.gov/safer-economy/)

** as of 12/13/2020 (poppublished data adjusted rate:

** as of 12/13/2020 (nonpublished data, adjusted rate; unadjusted rate: 50/100,000)

COVID-positive patient hospitalizations – EDC hospitals

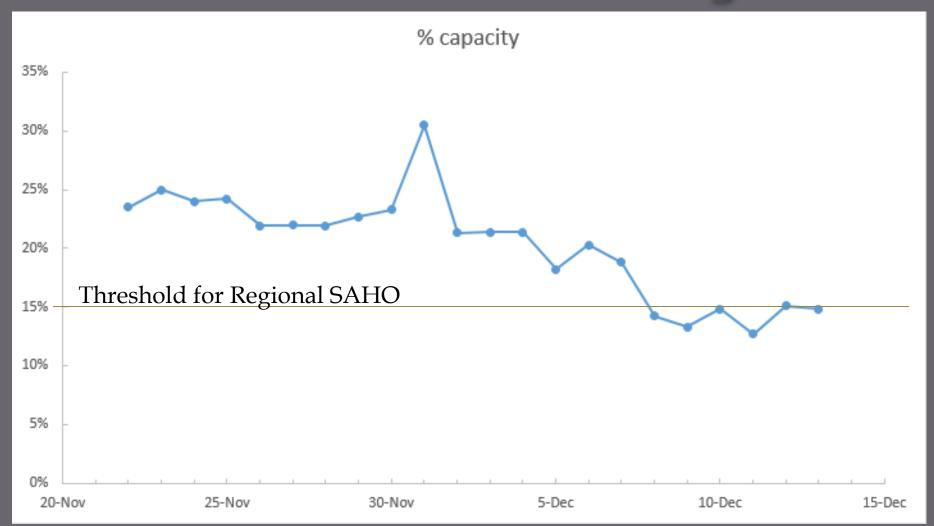


- Data published daily on EDC COVID dashboard
- Dashboard not updated on weekends and holidays

Percent ICU-bed capacity

- Metric used for determining state's regional stay-at-home order (SAHO)*
- Best viewed across region, not locally
 - At hospital level, wide, frequent fluctuations
 - Region represents natural patient catchment area
 - Many EDC residents receive health care (and when needed, hospitalizations) in Sacramento and Placer
- Represents only <u>part</u> of an individual hospital's status/capacity/projections

ICU-bed capacity Greater Sacramento Region



Vaccination begins

- Pfizer vaccine arriving this week to hospitals
- Moderna vaccine to follow next week later (https://www.cdph.ca.gov/Programs/CID/DCDC/Pages/COVID-19/COVID-19-Vaccine-Regional-Distribution-First-Shipment.aspx)
- Additional Pfizer vaccine week of Dec 28, shipment from pharmacies to skilled nursing facilities
- Mainly intended for Tier 1 populations
- Starting a few in Tier 2 (e.g., EMS)

THANK YOU



