# Continuum of Care and HHSA Homeless Program Updates

- Overview of CoC and HHSA Homeless Grants 17-21
- 2018 2020 Grant Program Outcomes
- 2021 2022 Opportunities
- Strategic Plan Final Steps
- Affordable Housing Discussion

Presented to El Dorado County Board of Supervisors August 31, 2021

Health and Human Services (HHSA)
El Dorado Opportunity Knocks Continuum of Care (EDOK)

### El Dorado Opportunity Knocks Continuum of Care

Since 2017, EDOK has operated our local HUD Continuum of Care program (CoC), i.e. Federal Program

CoC's are required to ensure the coordination of federal and state grant funding to develop a "System Response to Homelessness"

Requires the development of a strategic plan, operate a Homeless Management Information System (HMIS), and to operate a county-wide intake process into programs (i.e. Coordinated Entry)

Requires investment into '7 General Components' of the System Response

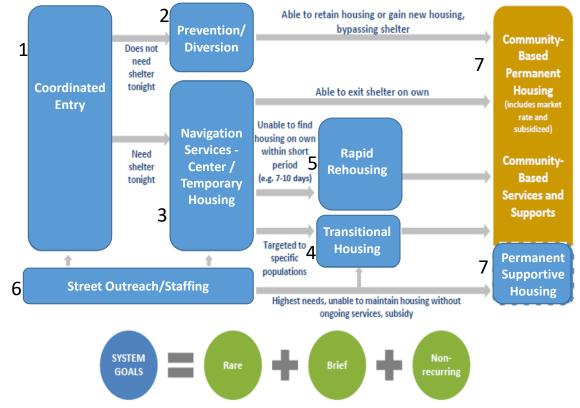
#### EL DORADO HOMELESSNESS FUNDING CHART

	2017-	2018-	2019-	2020-	l l	
	2018	2019	2020	2021	2021-2022*	
HUD CoC	\$19,147	\$20,017	\$20,153	\$10,336		
HUD HMIS Lead				\$9,817		
ESG	\$361,294	\$730,741	\$273,001			
ESG - CV I - CoC				\$437,000		
ESG-CV II- CoC				\$716,000		
PATH	\$34,968	\$47,188	\$47,188	\$47,198		
County (HSP)	\$602,499	\$889,891	\$889,891	\$1,437,123	37,123 \$1,716,755	
HEAP		\$1,448,324				
CESH 2018		\$474,717				
CESH 2019			\$277,237			
HHAP I- County			\$668,990			
HHAP I- CoC			\$ 722,117.00			
HHAP II- County				\$305,824		
HHAP II-CoC				\$341,680		
COVID-19- County				\$109,909		
COVID-19 CoC				\$119,462		
CDSS NCS/E-PRK				\$213,727		
CARES				\$105,845		
NPLH - non-comp			\$836,801			
NPLH - Comp			\$2,558,482			
WPC				\$467,853		
PLHA				\$479,995	\$523,809	
CMSP - CERG				\$124,995		
CSBG			\$30,000			
CSBG-CARES				\$430,689		
CDBG					\$ 2,251,157	
	2017-18	2018-19	2019-20	2020-21	2021-22	
Total	\$1,017,908	\$3,610,878	\$5,654,870	\$5,357,453	\$4,491,721	
Total Awarded Funds 2017-2022 \$17,357,864						

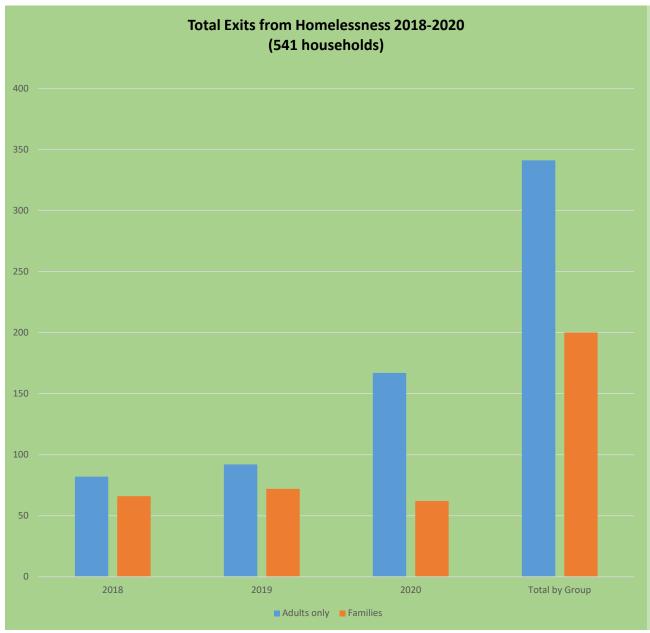
\*2021-2022 PLHA and CDBG grants are pending.

HSP is the single grant received thus far in FY 21/22

#### HOMELESS CRISIS RESPONSE SYSTEM General Components & Client Flow



System Crisis Response Categories	Amounts	
1) Coordinated Entry	\$439,343	
2) Prevention/Diversion	\$485,260	
3) Navigation Services/Center	\$949,990	
*4) Transitional Housing	\$4,951,992	
*Project Roomkey	\$2,629,123	
*CDBG-CV 2/3 (County-City)	\$2,251,157	
*CoC Project	\$71,712	
5) Rapid Rehousing	\$888,294	
6) 3 Homeless staff (Manager/S.W's x 4yrs)	\$2,399,975	
7)No Place Like Home (PSH + Workforce)	\$3,395,283	
Youth Set-Aside	\$457,876	
Technical Assistance/Strategic Plan	\$530,452	
Admin Costs	\$396,383	
Approx. Total	\$14,894,848	



Total number of single adult households exited went from 82 persons in 2018 to 167 persons in 2020 (blue); An increase in exits of over 100%

A total of 200 Families exited homelessness between 2018 and 2020 (orange).

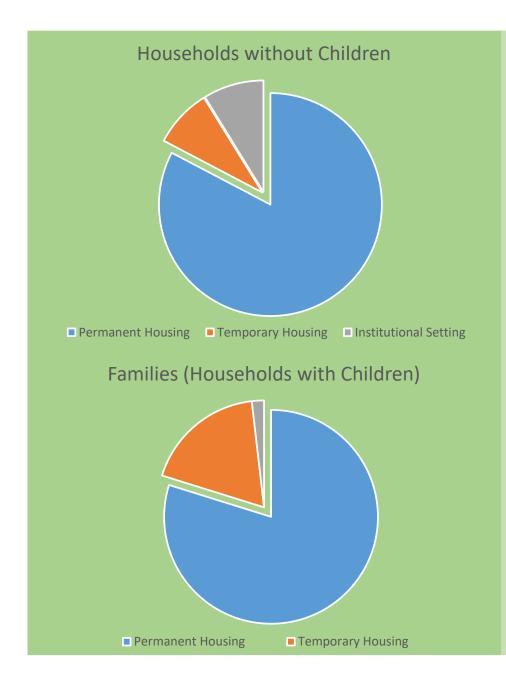
In total, 541 households exited homelessness;

Those households were made up of 917 people;

- 576 individuals in Families
- 341 individuals in households without children

#### Exits include:

- 1) Permanent housing
- 2) Temporary housing (shelter, hotel, friends/family, temporary housing), and
- Institutional settings (psychiatric facility, substance use treatment/detox, long-term care facility, or jail/prison)



#### For adult households without children:

- 83% of Exits were to permanent destinations;
- Nearly 9% of Exits were to temporary destinations Nearly 9% were exits to institutional settings

#### For families with children under the age of 18:

- 80% of exits were to permanent destinations;
- 18% of exits were to temporary destinations and 2% were exits to institutional settings

### When considering that the \$15,641,109 received between FY 17-18 and FY 20-21 supported the total 541 household exits:

- The average cost per household exit was \$28,911
- The average cost per person/exit was \$17,057

## Other Outcomes and Opportunities through CoC Partners

#### 96 Beds Added in - FY 20/21

- 70 Homekey SLT
- 26 Transitional Beds (Temporary/Project Roomkey)

#### **Public Housing Authority**

- 70 Emergency Housing Vouchers (EHV) for homeless households through the Public Housing Authority (PHA)
- 5 Mainstream Vouchers for low-income households with a disability through the PHA

### FY 2021/22 New Grant Funding Opportunities

- Homeless Housing Assistance Program (HHAP)
- Project Roomkey
- Homekey
- Encampment Resolution Program
- CalWORKS HSP increased funding
- Bringing Families Home (BFH)
- Housing Disability Advocacy Program (HDAP)
- Home Safe Program

- CoC and County Allocation
- CoC Allocation
- Transitional Housing
- Temp to Perm Housing
- Permanent Housing (families)
- Prevention (families)
- Temp to Perm Housing (Behavioral Health)
- Prevention(APS clients/Seniors)



- ✓ Completed a housing and homelessness environmental scan
- √ Formed a Steering Committee
- ✓ Community Engagement
  - Consumer survey approximately 50 gathered
  - Stakeholder survey approximately 175 gathered
  - Consumer focus groups in progress, 8-10 total
  - Stakeholder focus group (CoC)

### Homeless Strategic Plan Phase 2:



#### Develop Strategies and Recommendations

- ✓ Drafted a Mission & Vision Statement
- ✓ Identified Priority Goals for Strategic Plan
- Topic-focused meetings:
  - ✓ Goal 1: Stop Homelessness Before it Begins (prevention/diversion)
  - Goal 2: Increasing access to housing
  - Goal 3: Expanding Supportive Services to Help Obtain and Maintain Housing and Improve Quality of Life for El Dorado Residents
- Draft Strategic Plan
- Incorporate Community Feedback; Finalize Plan
- Presentation of Final Plan





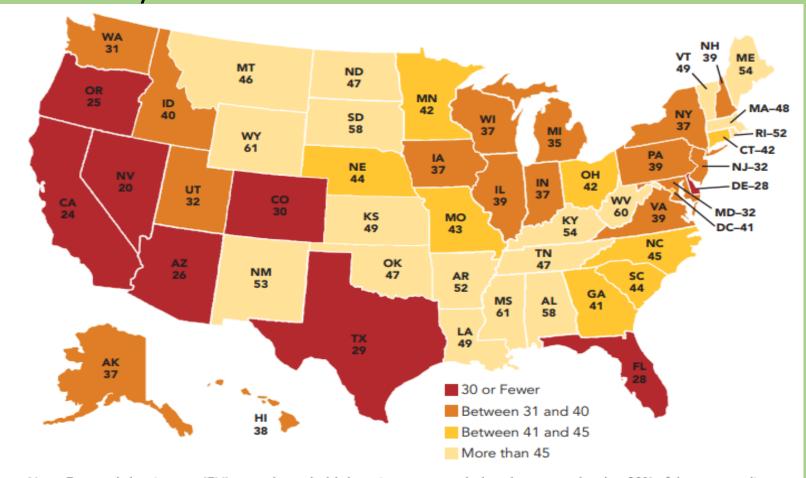
- Draft First Year Implementation Plan
  - Support the Plan oversight body
  - Help develop marketing materials
  - Provide strategic guidance for action step implementation as needed

### Strategic Planning Timeline



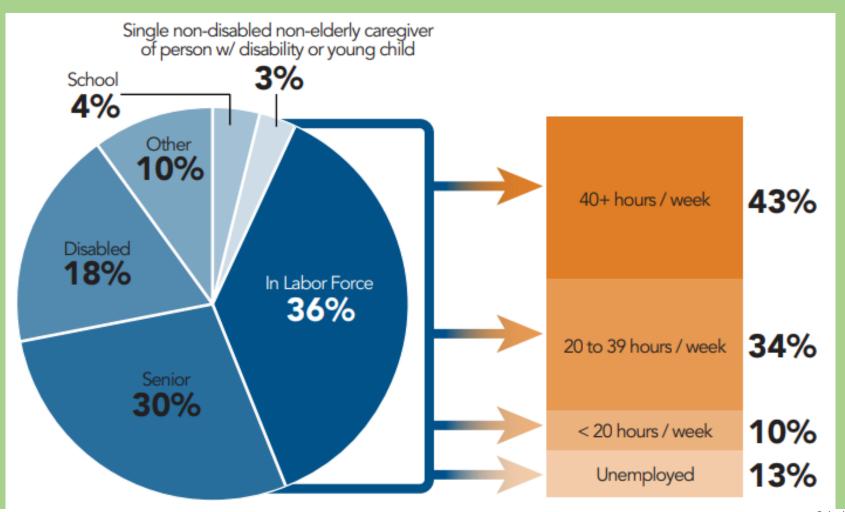
	June	July	Aug	Sept	Oct	Nov	Dec	Jan	Feb
Community Engagement									
Non-permanent Housing meeting									
Permanent Housing meeting									
Services meeting(s)									
Draft Strategic Plan									
Review, Editing, and Approval									
Implementation Plan Drafting									

\*Timeline may shift if additional meetings are required, based on the necessary approval process, plan feedback, or if holidays require delays Rental Homes Affordable and Available per 100 Extremely Low Income Renter Households



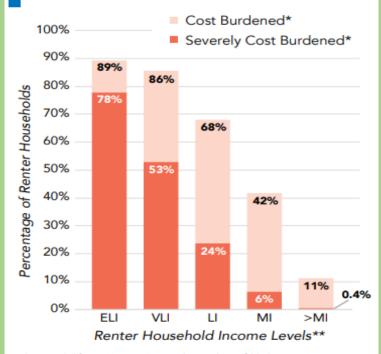
Note: Extremely low income (ELI) renter households have incomes at or below the poverty level or 30% of the area median income. Source: NLIHC tabulations of 2019 ACS PUMS Data.

### Who Are Extremely Low-Income Renters?



#### Cost Burdened Households: CA vs El Dorado

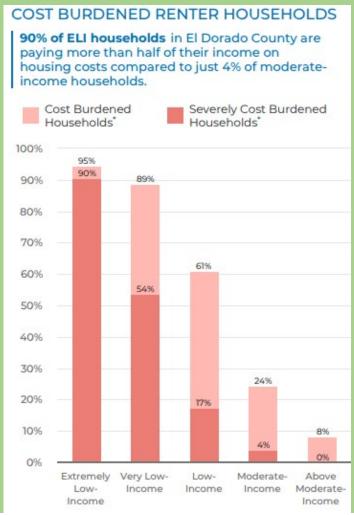
#### 78% OF CALIFORNIA'S EXTREMELY LOW-INCOME HOUSEHOLDS ARE SEVERELY COST BURDENED COMPARED TO 6% OF MODERATE-INCOME HOUSEHOLDS



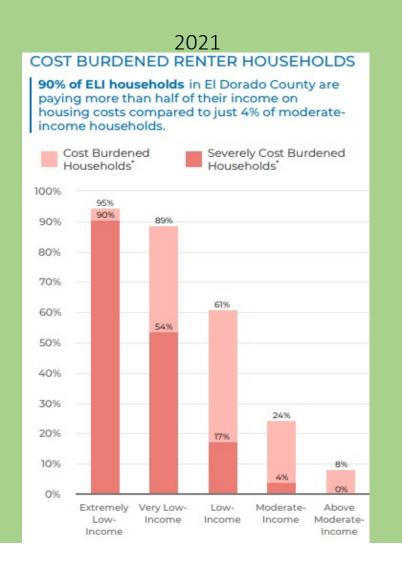
**Source:** California Housing Partnership analysis of 2019 1-year American Community Survey (ACS) PUMS data with HUD income levels. Methodology was adapted from NLIHC gap methodology.

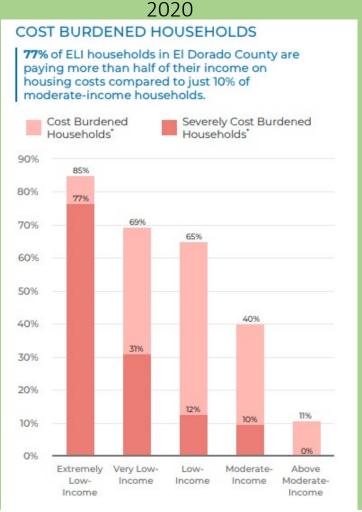
\*Cost burdened households spend 30% or more of their income towards housing costs. Severely cost burdened households spend more than 50%. \*\*ELI: Extremely Low-Income, VLI: Very Low-Income, LI: Low-Income, MI:

\*\*ELI: Extremely Low-Income, VLI: Very Low-Income, LI: Low-Income, MI: Moderate-Income. > MI: Above Moderate-Income.

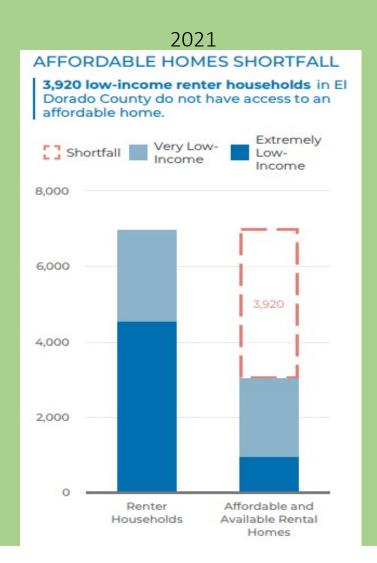


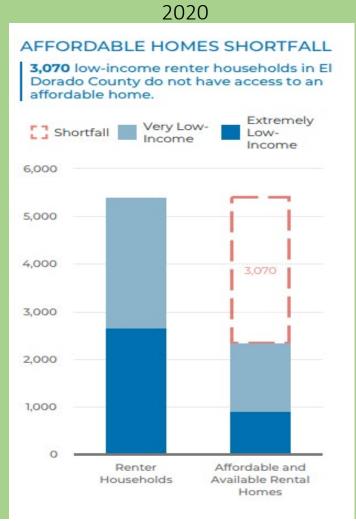
#### Cost Burdened Households: El Dorado '20-21



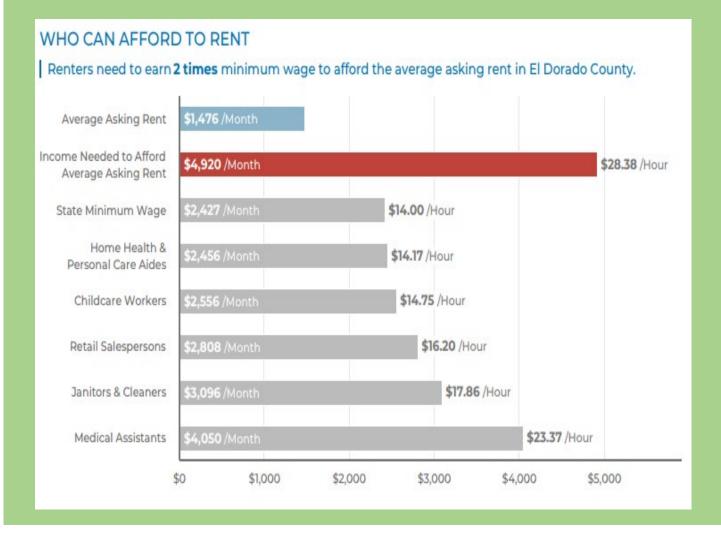


### Affordable Homes Short Fall: Supply





### Earnings to 'Afford' Rent?



Zip Code	Two Bedroom Housing Wage
95762	\$ 43.08
95614	\$ 43.08
95664	\$ 38.27
95619	\$ 38.08
95672	\$ 35.58
95635	\$ 35.58
95709	\$ 33.27
95684	\$ 32.69
96142	\$ 31.15
95634	\$ 29.62
95682	\$ 29.04
95623	\$ 28.85
95651	\$ 28.65
95656	\$ 28.65
95636	\$ 28.65
95735	\$ 28.65
95721	\$ 28.65
95720	\$ 28.65
96155	\$ 28.65
95633	\$ 28.27
95726	\$ 27.88
95667	\$ 27.12
96150	\$ 25.58

